TOSHIBA Transistor Silicon PNP Epitaxial Type (PCT process)

# 2SA1681

## **Power Amplifier Applications Power Switching Applications**

- Low saturation voltage:  $V_{CE}$  (sat) = -0.5 V (max) (I<sub>C</sub> = -1 A)
- High speed switching time: t<sub>stg</sub> = 300 ns (typ.)
- Small flat package
- $P_C = 1.0$  to 2.0 W (mounted on ceramic substrate)
- Complementary to 2SC4409

### Maximum Ratings (Ta = 25°C)

Characteristics	Symbol	Rating	Unit	
Collector-base voltage	V <sub>CBO</sub>	-60	V	
Collector-emitter voltage	V <sub>CEO</sub>	-50	V	
Emitter-base voltage	V <sub>EBO</sub>	-6	V	
Collector current	Ι <sub>C</sub>	-2	А	
Base current	Ι <sub>Β</sub>	-0.2	А	
	P <sub>C</sub>	500	mW	
Collector power dissipation	P <sub>C</sub> (Note)	1000		
Junction temperature	Tj	150	°C	
Storage temperature range	T <sub>stg</sub>	-55 to 150	°C	

	Unit: mm
$ \begin{array}{c c}  & 1 \\  & 0.08 \\  & 0.45 - 0.05 \\ \hline  & 0.4 - 0.05 \\ \hline  & 1.5 \pm 0.1 \\ \hline  & 1 \\ \hline  & 1 \\ \hline  & 1 \\ \end{array} $	llector (heat sink)
PW-MINI	
JEDEC	_
JEITA	SC-62
TOSHIBA	2-5K1A

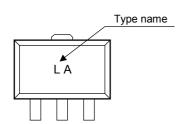
Weight: 0.05 g (typ.)

Note: Mounted on ceramic substrate (250 mm<sup>2</sup> × 0.8 t)

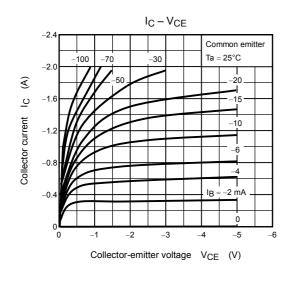
Electrical Characteristics (Ta = 25°C)

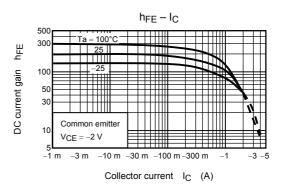
Charac	teristics	Symbol	Test Condition	Min	Тур.	Max	Unit
Collector cut-off cu	rrent	I <sub>CBO</sub>	$V_{CB} = -60 \text{ V}, I_E = 0$	—	—	-0.1	μA
Emitter cut-off curr	ent	I <sub>EBO</sub>	$V_{EB} = -6 V, I_C = 0$	_	_	-0.1	μA
Collector-emitter b	reakdown voltage	V (BR) CEO	I <sub>C</sub> = -10 mA, I <sub>B</sub> = 0	-50	_	_	V
DC current gain		h <sub>FE (1)</sub>	V <sub>CE</sub> = -2 V, I <sub>C</sub> = -100 mA	120	_	400	
		h <sub>FE (2)</sub>	V <sub>CE</sub> = -2 V, I <sub>C</sub> = -1.5 A	40	_	_	
Collector-emitter saturation voltage		V <sub>CE (sat)</sub>	I <sub>C</sub> = 1 A, I <sub>B</sub> = -0.05 A	_	_	-0.5	V
Base-emitter saturation voltage		V <sub>BE (sat)</sub>	I <sub>C</sub> = 1 A, I <sub>B</sub> = -0.05 A	_	_	-1.2	V
Transition frequency		fT	V <sub>CE</sub> = -2 V, I <sub>C</sub> = -100 mA	_	100	_	MHz
Collector output capacitance		C <sub>ob</sub>	V <sub>CB</sub> = -10 V, I <sub>E</sub> = 0, f = 1 MHz	_	23	_	pF
Switching time	Turn-on time	t <sub>on</sub>	$I_{B1} \bigoplus I_{B2} \qquad OUTPUT$ $I_{B1} \bigoplus I_{NPUT} I_{B1} \bigoplus G$ $I_{D1} \bigoplus G$ $I_{B1} \bigoplus G$	_	0.1	_	
	Storage time	t <sub>stg</sub>		_	0.3	_	μs
	Fall time	t <sub>f</sub>		_	0.1	_	

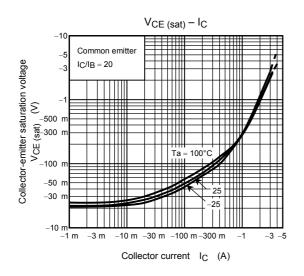
# Marking

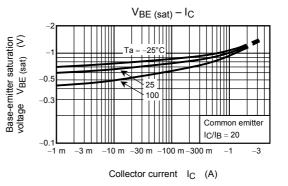


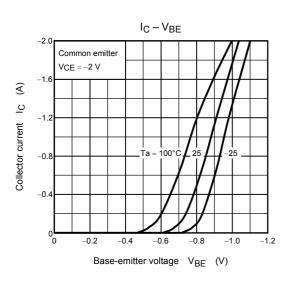
# TOSHIBA

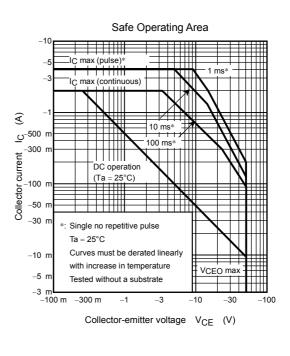












### **RESTRICTIONS ON PRODUCT USE**

- TOSHIBA is continually working to improve the quality and reliability of its products. Nevertheless, semiconductor devices in general can malfunction or fail due to their inherent electrical sensitivity and vulnerability to physical stress. It is the responsibility of the buyer, when utilizing TOSHIBA products, to comply with the standards of safety in making a safe design for the entire system, and to avoid situations in which a malfunction or failure of such TOSHIBA products could cause loss of human life, bodily injury or damage to property.
   In developing your designs, please ensure that TOSHIBA products are used within specified operating ranges as set forth in the most recent TOSHIBA products specifications. Also, please keep in mind the precautions and conditions set forth in the "Handling Guide for Semiconductor Devices," or "TOSHIBA Semiconductor Reliability Handbook" etc..
- The TOSHIBA products listed in this document are intended for usage in general electronics applications (computer, personal equipment, office equipment, measuring equipment, industrial robotics, domestic appliances, etc.). These TOSHIBA products are neither intended nor warranted for usage in equipment that requires extraordinarily high quality and/or reliability or a malfunction or failure of which may cause loss of human life or bodily injury ("Unintended Usage"). Unintended Usage include atomic energy control instruments, airplane or spaceship instruments, transportation instruments, traffic signal instruments, combustion control instruments, medical instruments, all types of safety devices, etc.. Unintended Usage of TOSHIBA products listed in this document shall be made at the customer's own risk.
- The information contained herein is presented only as a guide for the applications of our products. No responsibility is assumed by TOSHIBA CORPORATION for any infringements of intellectual property or other rights of the third parties which may result from its use. No license is granted by implication or otherwise under any intellectual property or other rights of TOSHIBA CORPORATION or others.
- The information contained herein is subject to change without notice.