TOSHIBA Transistor Silicon NPN Epitaxial Planar Type

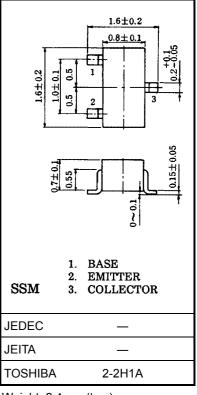
2SC5108

For VCO Application

Unit: mm

Maximum Ratings (Ta = 25°C)

Characteristics	Symbol	Rating	Unit	
Collector-base voltage	V_{CBO}	20	V	
Collector-emitter voltage	V _{CEO}	10	V	
Emitter-base voltage	V _{EBO}	3	٧	
Base current	Ι _Β	15	mA	
Collector current	I _C	30	mA	
Collector power dissipation	P _C	100	mW	
Junction temperature	Tj	125	°C	
Storage temperature range	T _{stg}	−55~125	°C	



Weight: 2.4 mg (typ.)

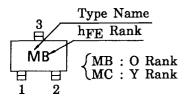
Electrical Characteristics (Ta = 25°C)

Characteristics	Symbol	Test Condition	Min	Тур.	Max	Unit
Collector cut-off current	I _{CBO}	$V_{CB} = 10 \text{ V}, I_{E} = 0$	_	_	0.1	μΑ
Emitter cut-off current	I _{EBO}	V _{EB} = 1 V, I _C = 0	_	_	0.1	μΑ
DC current gain	h _{FE} (Note 1)	V _{CE} = 5 V, I _C = 5 mA	80		240	
Transition frequency	f _T	V _{CE} = 5 V, I _C = 5 mA	4	6	_	GHz
Insertion gain	S _{21e} ²	$V_{CE} = 5 \text{ V}, I_{C} = 5 \text{ mA}, f = 1 \text{ GHz}$	7	11	_	dB
Output capacitance	C _{ob}	V _{CB} = 5 V, I _E = 0, f = 1 MHz (Note 2)	_	0.7	_	pF
Reverse transfer capacitance	C _{re}	$V_{CB} = 5 \text{ V}, I_{E} = 0, f = 1 \text{ MHz}$ (Note 2)	_	0.5	0.9	pF
Collector-base time constant	C _c .rbb'	$V_{CB} = 5 \text{ V}, I_{C} = 3 \text{ mA}, f = 30 \text{ MHz}$	_	5.5	10	ps

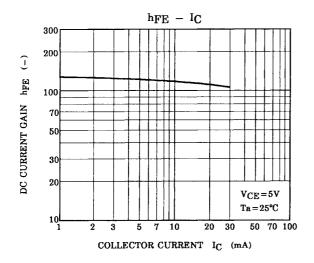
Note 1: hFE classification O: 80~160, Y: 120~240

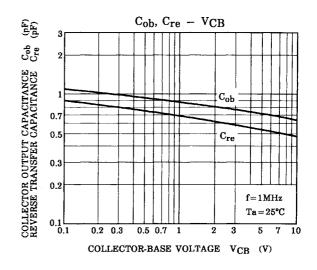
Note 2: C_{re} is measured by 3 terminal method with capacitance bridge.

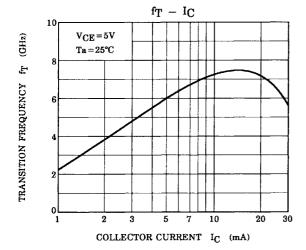
Marking

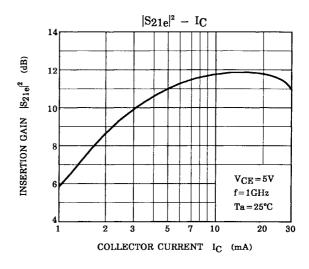


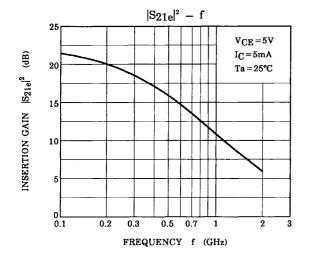
2 2003-03-24

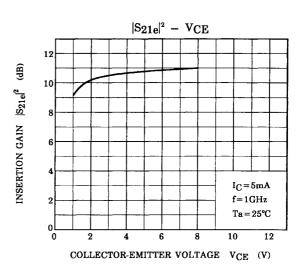


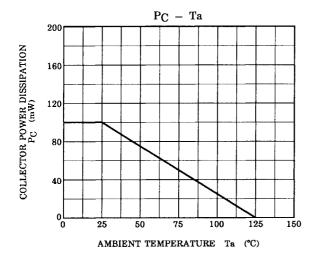












S-Parameter $Z_0 = 50 \Omega$, Ta = 25°C

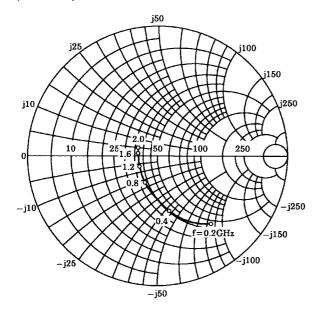
$V_{CE} = 5 V$, $I_C = 5 mA$

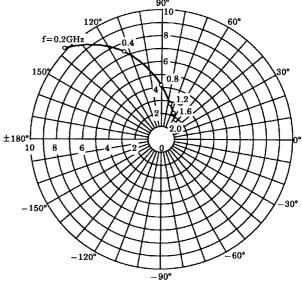
Frequency	S	11	S2	21	S1	12	S2	22
(MHz)	Mag.	Ang.	Mag.	Ang.	Mag.	Ang.	Mag.	Ang.
200	0.684	-47.0	10.116	136.8	0.049	63.1	0.765	-29.5
400	0.438	-79.2	7.260	112.9	0.072	56.5	0.553	-37.8
600	0.301	-101.2	5.388	99.1	0.090	56.5	0.452	-39.1
800	0.226	-119.2	4.227	90.0	0.107	57.6	0.402	-39.0
1000	0.182	-136.2	3.494	82.7	0.124	58.8	0.374	-38.9
1200	0.159	-153.3	2.988	76.9	0.142	59.6	0.359	-39.4
1400	0.147	-170.3	2.632	71.2	0.163	59.9	0.348	-40.7
1600	0.145	174.4	2.345	66.0	0.182	59.2	0.339	-43.2
1800	0.149	162.6	2.128	61.4	0.200	58.4	0.329	-46.3
2000	0.161	150.9	1.967	57.1	0.219	58.1	0.318	-49.5

4 2003-03-24

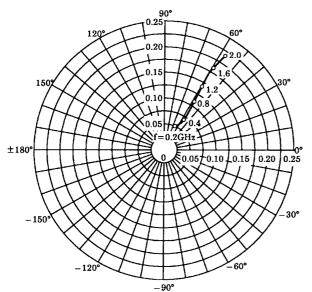
 $\begin{array}{l} S_{11e} \\ V_{CE} = 5V \\ I_{C} = 5mA \\ Ta = 25^{\circ}C \\ (UNIT:\Omega) \end{array}$

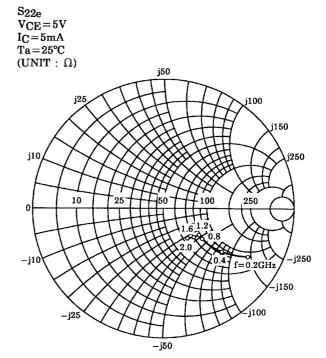






 $\begin{array}{c} S_{12e} \\ V_{CE} = 5V \\ I_{C} = 5mA \\ T_{a} = 25^{\circ}C \end{array}$





5

RESTRICTIONS ON PRODUCT USE

000707EAA

- TOSHIBA is continually working to improve the quality and reliability of its products. Nevertheless, semiconductor devices in general can malfunction or fail due to their inherent electrical sensitivity and vulnerability to physical stress. It is the responsibility of the buyer, when utilizing TOSHIBA products, to comply with the standards of safety in making a safe design for the entire system, and to avoid situations in which a malfunction or failure of such TOSHIBA products could cause loss of human life, bodily injury or damage to property. In developing your designs, please ensure that TOSHIBA products are used within specified operating ranges as set forth in the most recent TOSHIBA products specifications. Also, please keep in mind the precautions and conditions set forth in the "Handling Guide for Semiconductor Devices," or "TOSHIBA Semiconductor Reliability Handbook" etc..
- The TOSHIBA products listed in this document are intended for usage in general electronics applications (computer, personal equipment, office equipment, measuring equipment, industrial robotics, domestic appliances, etc.). These TOSHIBA products are neither intended nor warranted for usage in equipment that requires extraordinarily high quality and/or reliability or a malfunction or failure of which may cause loss of human life or bodily injury ("Unintended Usage"). Unintended Usage include atomic energy control instruments, airplane or spaceship instruments, transportation instruments, traffic signal instruments, combustion control instruments, medical instruments, all types of safety devices, etc.. Unintended Usage of TOSHIBA products listed in this document shall be made at the customer's own risk.
- The information contained herein is presented only as a guide for the applications of our products. No
 responsibility is assumed by TOSHIBA CORPORATION for any infringements of intellectual property or other
 rights of the third parties which may result from its use. No license is granted by implication or otherwise under
 any intellectual property or other rights of TOSHIBA CORPORATION or others.

6

• The information contained herein is subject to change without notice.