TOSHIBA Transistor Silicon NPN Triple Diffused Type

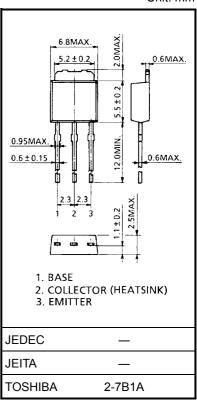
2SC5548A

High Voltage Switching Applications Switching Regulator Applications DC-DC Converter Applications

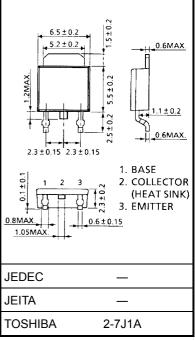
- + High speed switching: $t_{\rm r}$ = 0.5 μs (max), $t_{\rm f}$ = 0.3 μs (max) (I_C = 0.8 A)
- High collector breakdown voltage: $V_{CEO} = 400 \text{ V}$
- High DC current gain: $h_{FE} = 40 \text{ (min)} (I_C = 0.2 \text{ A})$

Maximum Ratings (Ta = 25°C)

Characteristics		Symbol	Rating	Unit	
Collector-base voltage		V _{CBO}	600	V	
Collector-emitter voltage		V _{CEO}	400	V	
Emitter-base voltage		V _{EBO}	7	V	
Collector current	DC	Ι _C	2	А	
	Pulse	I _{CP}	4		
Base current		I _B	0.5	А	
Collector power dissipation	Ta = 25°C	Da	1.0	W	
	Tc = 25°C	P _C	15		
Junction temperature		Tj	150	°C	
Storage temperature range		T _{stg}	-55 to 150	°C	



Weight: 0.36 g (typ.)



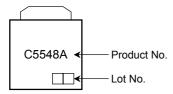
Weight: 0.36 g (typ.)

Unit: mm

Electrical Characteristics (Ta = 25°C)

Characteristics		Symbol	Test Condition	Min	Тур.	Max	Unit
Collector cut-off current		I _{CBO}	V _{CB} = 480 V, I _E = 0	_	_	20	μA
Emitter cut-off current		I _{EBO}	V _{EB} = 7 V, I _C = 0		_	10	μA
Collector-base breakdown voltage		V (BR) CBO	I _C = 1 mA, I _E = 0	600		_	V
Collector-emitter breakdown voltage		V (BR) CEO	I _C = 10 mA, I _B = 0	400	_	_	V
DC current gain		h _{FE (1)}	V _{CE} = 5 V, I _C = 1 mA	20	_	_	
		h _{FE (2)}	V _{CE} = 5 V, I _C = 0.2 A	40	_	100	
Collector emitter saturation voltage		V _{CE (sat)}	I _C = 0.8 A, I _B = 0.1 A	-	_	1.0	V
Base-emitter saturation voltage		V _{BE (sat)}	I _C = 0.8 A, I _B = 0.1 A	-	_	1.3	V
Switching time	Rise time	tr	20 µs V _{CC} ≈ 200 V	_	_	0.5	
	Storage time	t _{stg}		_	_	3.0	μs
	Fall time	t _f	$I_{B1} = 0.1 \text{ A}, I_{B2} = -0.2 \text{ A}$ DUTY CYCLE ≤ 1%	_	_	0.3	

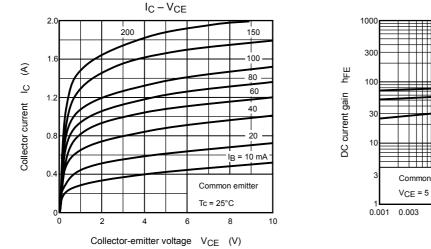
Marking

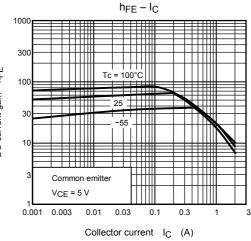


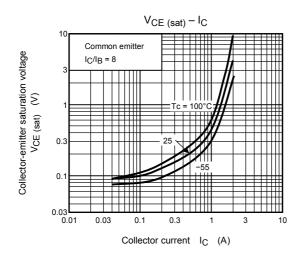
Explanation of Lot No.

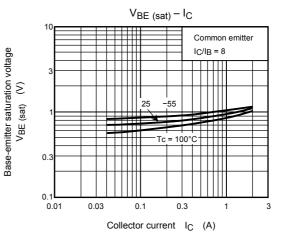
______ Month of manufacture: January to December are denoted by letters A to L respectively.
_____ Year of manufacture: last decimal digit of the year of manufacture

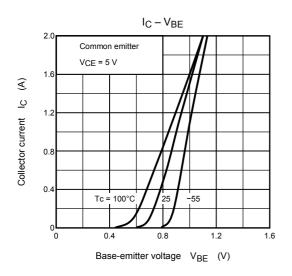
TOSHIBA

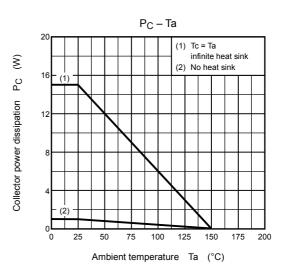


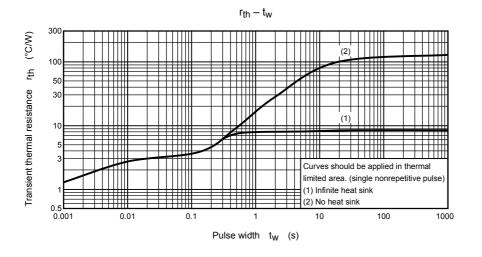




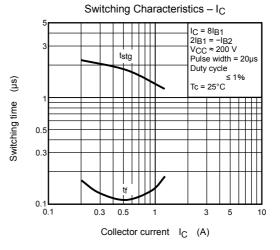








Safe Operating Area 100 µs* IC max (pulsed)* -----IC max 10 µs continuous) m 0. DC operation € Tc = 25°C 0.3 <u>ں</u> 10 ms Collector current 100 ms 0.1 0.05 0.03 0.01 0.005 Single nonrepetitive pulse +++ Tc = 25°C 0.003 Curves must be derated VCEO max linearly with increase in temperature 0.001 3 10 30 100 300 1000 Collector-emitter voltage V_{CE} (V)



RESTRICTIONS ON PRODUCT USE

- TOSHIBA is continually working to improve the quality and reliability of its products. Nevertheless, semiconductor devices in general can malfunction or fail due to their inherent electrical sensitivity and vulnerability to physical stress. It is the responsibility of the buyer, when utilizing TOSHIBA products, to comply with the standards of safety in making a safe design for the entire system, and to avoid situations in which a malfunction or failure of such TOSHIBA products could cause loss of human life, bodily injury or damage to property. In developing your designs, please ensure that TOSHIBA products are used within specified operating ranges as set forth in the most recent TOSHIBA products specifications. Also, please keep in mind the precautions and conditions set forth in the "Handling Guide for Semiconductor Devices," or "TOSHIBA Semiconductor Reliability Handbook" etc..
- The TOSHIBA products listed in this document are intended for usage in general electronics applications (computer, personal equipment, office equipment, measuring equipment, industrial robotics, domestic appliances, etc.). These TOSHIBA products are neither intended nor warranted for usage in equipment that requires extraordinarily high quality and/or reliability or a malfunction or failure of which may cause loss of human life or bodily injury ("Unintended Usage"). Unintended Usage include atomic energy control instruments, airplane or spaceship instruments, transportation instruments, traffic signal instruments, combustion control instruments, medical instruments, all types of safety devices, etc.. Unintended Usage of TOSHIBA products listed in this document shall be made at the customer's own risk.
- The information contained herein is presented only as a guide for the applications of our products. No responsibility is assumed by TOSHIBA CORPORATION for any infringements of intellectual property or other rights of the third parties which may result from its use. No license is granted by implication or otherwise under any intellectual property or other rights of TOSHIBA CORPORATION or others.
- The information contained herein is subject to change without notice.